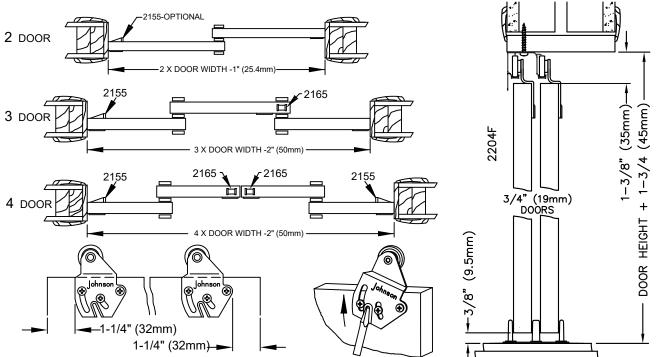


INSTRUCTIONS

For 3/4" (19mm) **DOORS ONLY** UP to 50 lbs. (23 kg).

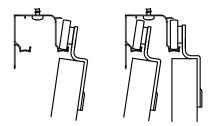
www.johnsonhardware.com

2204F SERIES **SLIDING DOOR HARDWARE**



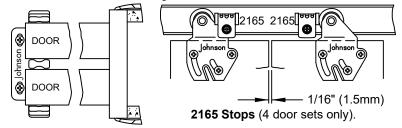
NOTE: To obtain full adjustment possibilities, screws must be located at TOP of each slot as shown.

Raise all hangers to top adjustment as shown when installing doors.



MOUNT Rear door first by tilting door back and resting hangers on rear rail.

and placing hangers on front rail.



AVAILABLE IN 3 FINISHES

Door Guide is located by moving both MOUNT Front door the same way by tilting back doors to jamb on one side. Positioning guide between doors as shown and fastening to floor. If floor is carpeted, use Johnson 2136 Carpet Riser.

